DMX512

Decoder Series



Specifications

Model: DE8024

Input: DC12-24V Max output Power: 576W(12V)/1152W(24V)

Max current Load: 2A*24CH Max 48A Signal Input: DMX512/1990

Control channels: 24CH Output mode: RGB*8

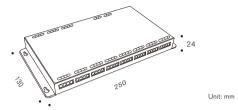
Protection Grade: IP20 DMX512/PWM Socket: RJ45/Screwless terminal

Gross Weight: 720g Work Temp.: $-30^{\circ}\text{C} \sim 70^{\circ}\text{C}$

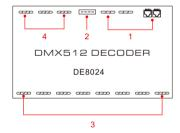
Basic Features

- · Meets DMX512/1990, with RJ45 interface.
- 256-levels brightness,full-color with driver controls.
- Can achieve asynchronous color changes effect under working with controller.
- Cooperate with control system, can realize rich change effect.
- · Setting the DMX address freely.

Dimensions



Component Diagram



- 1.DMX Signal IN/OUT(RJ45)
- 2.Address Dip Switch
- 3.LED lamps Connection Socket
- 4. Power Input Socket

Product Operation

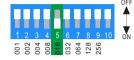
Self-testing Mode:put all DIP-Switch NO.1 to NO.9 ON full channels output 3 seconds then each color gradient.




How to set DMX address via DIP switch:

DMX address value = the total value of (1-9) to get the place value when in "on" position otherwise will be 0.

E.g. 1: Set Initial Address to 16.



E.g. 2: Set Initial Address to 20.



004+016=20

E.g. 3: Set Initial Address to 149.



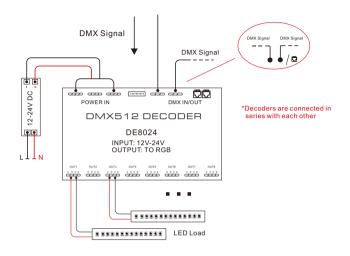
001+004+016+128=149

DMX Dimming Instruction:

Each DE8024 DMX decoder occupied 3 DMX addresses when connecting the DMX console. E.g., the defaulted initial address is 1, please find their corresponding relationships in the form.

DMX Console	DMX Decoder
CH1 0-255	CH1 PWM 0-100% (LED R)
CH2 0-255	CH2 PWM 0-100% (LED G)
CH3 0-255	CH3 PWM 0-100% (LED B)
: CH24 0-255	: CH24 PWM 0-100% (LED Y)

Wiring Diagram



Suitable lamps and lanterns











Wall Washing Lamp

LED Strip

LED Hard Light Bar Geographic Light

AR111

^{*}An amplifier is needed when more than 32 decoders are connected, signal amplification should not be more than 4 times continuously.

^{*}At the end of the wiring, we should connect a DMX signal finalizer (Put ON the switch no.10 of DE8024 dial).